

LF-300 SERIES

'Low Flow' Pressure Reducing Regulator Diaphragm Sensed for outlet control to 35bar / 500psi



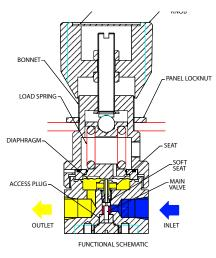
The LF-300 has been designed with quality and reliability in mind, with genuinely unique features designed into this single stage regulator. Finite Element Analysis, combined with physical cycle tests, created an Inconel X750 diaphragm that lasts 50% longer than a typical stainless steel designs. The metal diaphragm means that leak integrity is maintained, and that no sample media is absorbed by the sensing element — reducing purge times between sample analysis. A Brass machined Washer also ensures no torsional load is applied to the diaphragm during assembly.

APPLICATIONS:

- Gas and Liquid Analyzer Systems
- Gas Cylinder Regulator Assemblies
- Portable Calibration Kits
- Laboratories & Research Labs
- Low Pressure Hydraulic Systems

FEATURES:

Metal to metal diaphragm sealing Sealing area protected and centralized on the body of the regulator Lightweight compact design Strong and sensitive diaphragm element High Accuracy



Assembly drawing for reference only. Refer to office for specific detail

STANDARD MATERIALS OF CONSTRUCTION

Regulator part	Material
Body and Bonnet	316SS
Main valve pin	316SS
Soft seat cone	PEEK or PCTFE
Valve spring	Inconel X750
Diaphragm	Inconel X750
Handwheel	Nylon
Diaphragm washer	Brass
Spring rests	316SS
'0' ring seals	Viton
Adjusting screw	Ali Bronze
Loading Spring	302SS

NOTE: Product availability and specifications contained herein are subject to change without notice. Consult local distributor or factory for potential revisions and/or service related issues. // pg 1 of 2

PRESSURE TECH LTD, Unit 6, Graphite Way, Hadfield, Glossop, Derbyshire SK13 1QG Tel: +44 (0)1457 899307 Fax: +44 (0)1457 899308





www.pressure-tech.com





LF-300 SERIES

'Low Flow' Pressure Reducing Regulator Diaphragm Sensed for outlet control to 35bar / 500psi

22.2 CENTRES

BASE MOUNTING

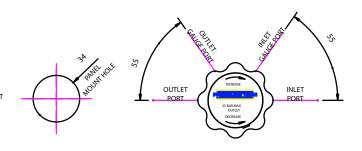
HOLES M5 x 0.8 PITCH

OUTLET

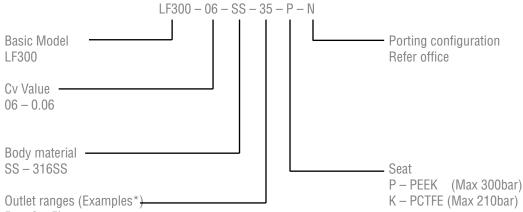
INSTALLATION DIMENSIONS:

OUTLET OUTLET INLET

SPECIFICATION:



ORDERING INFORMATION:



5 - 0 - 5bar

10 - 0 - 10bar

20 - 0 - 20bar

35 - 0 - 35bar

* Maximum outlet pressure can be set to specific requirements

Panel Mounting Ring: PT-C-024

NOTE: Product availability and specifications contained herein are subject to change without notice. Consult local distributor or factory for potential revisions and/or service related issues. // pg 2 of 2

PRESSURE TECH LTD, Unit 6, Graphite Way, Hadfield, Glossop, Derbyshire SK13 1QG Tel: +44 (0)1457 899307 Fax: +44 (0)1457 899308 e-mail: info@pressure-tech.com







